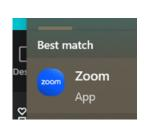
ZOOM

Student Access Instructions for Code Orange



START

Go to the Search bar on bottom left side of desktop. Type in "Zoom". Click on Zoom icon to open the application.





SIGN IN SSO

When the Zoom app opens, DO NOT try to sign in. Instead, click on "Sign in with

SSO". It should redirect you to pwcs-zm-edu.zoom.us





SIGN IN SSO

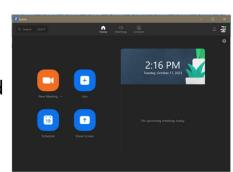
When the browser tab opens it should show the PWCS background. Click on "Sign in" and it should log you in.



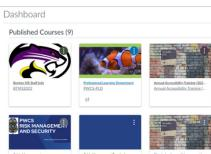


ZOOM APP

Once signed in your Zoom application should refresh and show the default 'home page'.







CANVAS

Open Canvas tab in the browser. Go to First Period Canvas Course and look for Code Orange information.

9 111





CODE ORANGE CLASS LINKS

Every class has a Code Orange Module. The Zoom links to access the virtual learning should be listed in the module by Class Periods.



pwcs-zm-edu.zoom.us